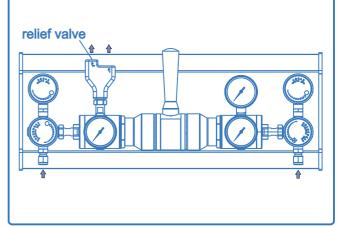
Pressure control panel BE55-2U







Product features

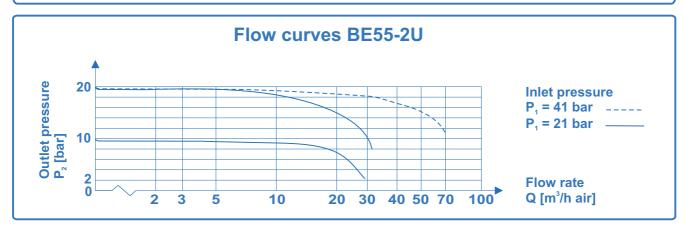
- Wall- and cabinet-mounting pressure control panels with automatic change-over function
- For corrosive gases and gas mixtures with corrosive components up to quality 6.0
- · Laboratory-style design

Pressure control panel BE55-2U Outlet adapter without valve

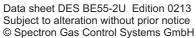
- Ergonomically designed
- Modular design (to be extended to 2, 3 etc. cylinders)
- · Filter at the process gas inlet valve
- Diaphragm-type shut-off valves optimised for low internal volume with On/Off position indicator
- Suitable for ECD-applications
- Diaphragm-type pressure regulator with high control accuracy and anti-vibration device
- Outlet adapter with integrated relief valve and optional diaphragm-shut-off valve (this prevents the outlet piping from draining during disconnecting the panel)
- · Designed for easy installation
- · Approved for use with oxygen
- Compact design especially for installation into safety cabinets for gas cylinders
- Minimised pressure difference between left and right hand side outlet pressure
- Double-stage model: BE56-2U

Technical data

туре	single-stage
Inlet pressure P₁	max. 300 bar
Outlet pressure P ₂	10/20/50/100/200 bar
Materials	
Body regulator	
and valves:	SS 316L (SS 1.4404)
Valve seat regulator:	PVDF or EPDM (NH ₃)
Valve seat shut-off valve:	PCTFE
Diaphragm regulator:	Hastelloy C276
Diaphragm valve:	Hastelloy C276
Soft goods:	FKM or EPDM (NH ₃)
Filter:	Sintered SS 316L
Inlet connector	SS compression ring
	fitting 6x1 mm
Temperature range	-30°C to +60°C
Leak rate (to atmosphere)	
(via seat)	1x10⁻⁶mbar l/s He
Pressure gauges	Safety pressure gauges ISO5171/cl 1.6/NG50



Weight

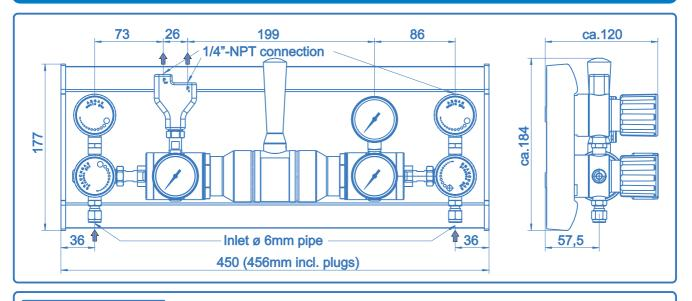


Spectron Gas Control Systems GmbH Fritz-Klatte-Str. 8, D-65933 Frankfurt Tel.: +49 (0)69 38016-0, Fax: +49 (0)69 38016-200 info@spectron.de www.spectron.de



Pressure control panel BE55-2U





Process gas valve also with 300 bar pneumatic-actuator upon request!

Ordering information: Pressure control panels BE55-2U

BE55 - 2U - 300 - 10 - M - M - V - N.

Inlet pressure P₁

100 - max. 100 bar 200 - max. 200 bar 300 - max. 300 bar

Outlet pressure P,

10 - max. 10 bar (middle position = 10 bar; $P_{2 \text{ max/min}} = \pm 1,5 \text{ bar}$)

20 - max. 20 bar (middle position = 20 bar; $P_{2 \text{ max/min}}$ = \pm 1,5 bar)

50 - max. 50 bar (middle position = 50 bar; $P_{2 max/min} = \pm 5 bar$)

100 - max. 100 bar (middle position = 100 bar; $P_{2 \text{ max/min}} = \pm 10 \text{ bar}$)

200 - max. 200 bar (middle position = 200 bar; $P_{2 max/min} = \pm 10 bar$

M - pressure gaugeK - contact pressure gauge

Specifications

Inlet press. indication

- SPECTROCEM components guarantee maximum quality by using high grade materials and a quality assurance program acc. to ISO 9001
- All components which come into contact with the medium are cleaned in an ultrasonic cleaning system (CFC-free) with the special cleaning process SPECTRO-CLEAN® and are then baked out.
- SPECTROCEM components undergo a 100% Helium-leak-test.

Gas type

Please specify gas type with your order (selection of valve seat material)

Outlet adapter

without valvevalve (manual)

VP - pneumatic-valve

Outlet press. indication

M - pressure gauge

K - contact pressure gauge

Important note regarding component selection

- In order to assure safe operation it is essential to take the configuration of the whole system into account when selecting a control panel.
- The function of the components, the compatibility of the materials, correlating temperature ranges, correct installation, operation and maintenance in accordance with the relevant regulations are the responsibility of the system designer and the user.

*) Important note regarding corrosive gases

Using gas mixtures with corrosive components >1% or very critical applications, we recommend our pressure control panels SE in combination with the purge- and connection block SBE/3.

